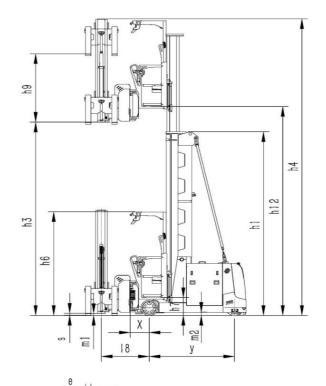
## **SPECIFICATION**

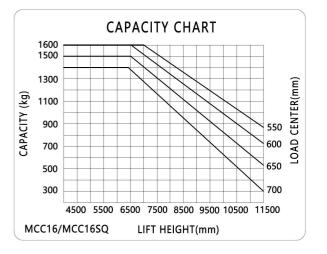
#### Standard

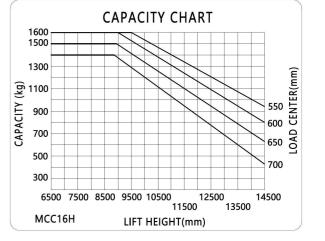
1.1	Manufacturer		MiMA	MiMA	MiMA
1.2	Model		MCC16	MCC16SQ	MCC16H
1.3	Power type		Battery	Battery	Battery
1.4	Operation		Stand on/Seatd	Stand on/Seatd	Stand on/Seatd
1.5	Load capacity	Q(kg)	1600	1600	1600
1.6	Load center distance	C(kg)	600	600	600
1.7	Front overhang	x(mm)	435	435	435
1.8	Wheelbase	y(mm)	1950	2025	2250
Weig		y(iiiii)	1330	2020	2230
2.1	Service weight(incl.battery)	kg	7720	8375	10430
Whe	els				
3.1	Tyre type,front/rear		Polyurethane	Polyurethane	Polyurethane
3.2	Tyre size, front	mm	φ380×192	φ380×192	φ380×192
3.3	Tyre size, rear	mm	φ400×160	φ400×160	φ400×160
3.4	Wheels,number front/rear (X=driven)+caster wheel		2/1X	2/1X	2/1X
3.5	Track width, front	b11(mm)	1310	1310	1310
Dime	nsions				
4.1	Mast retracted height	h1(mm)	Refer to the mast specification	Refer to the mast specification	Refer to the mast specification
4.2	Free lift height	h2(mm)	1	350	2250
4.3	Lift height of main mast	h3(mm)	Refer to the mast specification	Refer to the mast specification	Refer to the mast specification
4.4	Mast extended height	h4(mm)	Refer to the mast specification	Refer to the mast specification	Refer to the mast specification
4.5	Overhead guard height	h6(mm)	2590	2590	2590
4.6	Pedal height	h7(mm)	445	445	445
4.7	Auxiliary lift height	h9(mm)	1700	1700	1700
4.8	Lift height of the station board from the ground	h12(mm)	Refer to the mast specification	Refer to the mast specification	Refer to the mast specification
4.9	Total lift height	h3+h9(mm)	Refer to the mast specification	Refer to the mast specification	Refer to the mast specification
4.10	Wheelbase	h12+1600(mm)	Refer to the mast specification	Refer to the mast specification	Refer to the mast specification
4.11	Overall length( Forks 90°)	11(mm)	3690	3765	3990
4.12	Overall length(Forks 0°, to the vertical surface of the forks	12(mm)	3475	3550	3775
4.13	Overall width	b1/b2(mm)	1244/1502	1244/1502	1244/1652
4.14	Fork dimensions	I/e/s(mm)	1200/125/50	1200/125/50	1200/125/50
4.15	Installation level		II B	II B	II B
4.16	Fork outside spread	b5(mm)	260~725	260~725	260~725
4.17	Side shift distance	mm	1300	1300	1350
4.18	Distance between fork rotation center and front axle center		1095	S	1095
4.19	Width over guide rollers	b6(mm)	1550	1550	1550
4.20	Ground clearance below mast	m1(mm)	45	1000	45
4.21	Ground clearance, center of wheelbase	m2(mm)	80	80	80
	Turning radius	Wa(mm)	2235	2210	2235
	Stacking aisle width pallet to pallet 1200×1200	Ast(mm)	1650	1650	1650
	Main aisle width	mm	≥(4100+400)	≥(4175+400)	≥(4400+400)
	prmance		=(4100 · 400)	=(4170.400)	=(4400 · 400)
		l //-			
5.1	Travelling speed, laden/unladen	km/h	10/10	10/10	10/10
5.2	Lift speed, laden/unladen	mm/s	320/320	320/320	320/320
5.3	Lowering speed, laden/unladen	mm/s	400/380	400/380	400/380
4.4	Gradeability, laden/unladen (S2-5min)	%tanθ	5/8	5/8	5/8
5.5	Service brake			Regenerative brake/hydraulic brake	
5.6	Parking brake		Electromagnetic brake	Electromagnetic brake	Electromagnetic brake
Drive	•				
6.1	Drive motor, rating S2=60	kw	8AC	8AC	8AC
6.2	Lift motor, rating S3=15%	kw	21AC	21AC	21AC
6.3	Lead acid battery, voltage/nominal capacity V	V/Ah	80/560	80/560	80/700
	Battery weight	kg	1530	1530	1840
6.4			EPS	EPS	EPS
6.4 6.5	Steering system				

<sup>[1]:</sup> The safety margin of the width of the main aisle of the magnetic guide model needs to be +900mm, and the mechanical guide model needs to be +400mm;

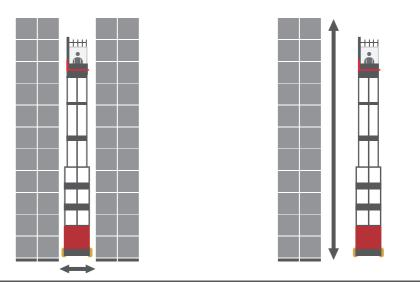
## **2D VIEW**







### **SHELF AND AISLE DIMENSIONS**



1650/1700mm Aisle Width

**14200mm** Max. Lift Height

<sup>[2]:</sup> Optional lithium battery specification: 80V/450Ah or 80V/600Ah

<sup>[3]:</sup> Optional lead-acid battery Specifications: 80V/840Ah

<sup>[4]:</sup> Magnetic navigation function models, stacking net aisle width +50mm;

Since 1994



MCC16 Mast Specification ( Duplex Mast )													
1.1	Model	MCC	16-45	16-50	16-55	16-60	16-65	16-70	16-75	16-80	16-85	16-90	16-95
1.2	Lift height of main mast	h3(mm)	4500	5000	5500	6000	6500	7000	7500	8000	8500	9000	9500
1.3	Total lift height	h3+h9(mm)	6200	6700	7200	7700	8200	8700	9200	9700	10200	10700	11200
1.4	Mast extended height	h4(kg)	7130	7630	8130	8630	9130	9630	10130	10630	11130	11630	12130
1.5	Mast retracted height	h1(mm)	3665	3915	4165	4415	4665	4915	5165	5415	5665	5915	6165
1.6	Max. picking height	h12+1600(mm)	6545	110	70545	8045	8545	9045	9545	10045	10545	11045	11545
MCC16 Mast Specification ( Duplex Mast )													
2.1	Model	MCCSQ	16SQ-45	16SQ-50	16SQ-55	16SQ-60	16SQ-65	16SQ-70	16SQ-75	16SQ-80	16SQ-85	16SQ-90	16SQ-95
2.2	Lift height of main mast	h3(mm)	4500	5000	5500	6000	6500	7000	7500	8000	8500	9000	9500
2.3	Total lift height	h3+h9(mm)	6200	6700	7200	7700	8200	8700	9200	9700	10200	10700	11200
2.4	Mast extended height	h4(kg)	7130	7630	8130	8630	9130	9630	10130	10630	11130	11630	12130
2.5	Mast retracted height	h1(mm)	3665	3915	4165	4415	4665	4915	5165	5415	5665	5915	6165
2.6	Max. picking height	h12+1600(mm)	6545	110	70545	8045	8545	9045	9545	10045	10545	11045	11545
2.7	Free lifting height	h2(mm)	305	475	645	815	985	1155	1325	1495	1665	1845	2025
MCC16 H Mast Specification (Triplex full free mast )													
3.1	Model	MCCH	16H-100	16H-105	16H-110	16H-115	16H-120	16H-120					
3.2	Lift height of main mast	h3(mm)	10000	10500	11000	11500	12000	12500					
3.3	Total lift height	h3+h9(mm)	11700	12200	12700	13200	13700	14200					
3.4	Mast extended height	h4(kg)	12630	13130	13630	14130	14630	15130					
3.5	Mast retracted height	h1(mm)	4835	5015	5195	5375	5555	5735					
3.6	Max. picking height	h12+1600(mm)	12045	12545	13045	13545	14045	14545					
3.7	Free lifting height	h2(mm)	2205	2385	2565	2745	2925	3105					

Notice: If you have special application or problems, please contact us.

#### Standard configuration

AC driving motor AC lifting motor

American Curtis controller

Duplex mast/Triplex full free mast

Integrated handle

Electro-hydraulic fork 80V system

Lead-acid battery

Side pull battery

Battery replacement rack Colorful LCD instrument

HD reverse video

PU wheels

Camera Highlighted green cross laser

Rear blue light

Front and rear warning light

Escape rope Adjustable folding seat

Electronic induction armrest

External intelligent charger

Emergency stop

Hands and foot pedal sensing OPS system Electric power steering

All wheel electromagnetic braking

Height pre-selection

Sub-lift 1.7 meters Aisle end deceleration function

One-button linkage

One-button automatic pick-up and release

One-button forks return to centre

Synchronous lifting and lowering of main and sub masts Simultaneous lifting/ lowering of mast and driving of forklift

5V USB External Device Socket

#### **Optional function**

Magnetic strip navigation

Wires inductive navigation

Frequency generators

Additional camera Buried magnetic strip

Lithium battery Laser obstacle avoidance

Enclosed cab

24V 150W power supply Anpu socket Lifting height limits in aisle

Load and moving direction blue spot

Hydraulic block valve for mast

BANYITONG SCIENCE & TECHNOLOGY DEVELOPING CO.,LTD Tel: +86 551 6219 3112

E-mail: sales@mimachina.com

Website: www.mimaforklift.com

Add: Crossing of Daihe Road and Cailun Road, Hefei, China







# MCC16 series **Man-up Turret Truck**

Max.Lifting Height: 14200mm





## **Configurations**

- Standard electric forks low energy consumption, low noise, smooth operation and maintenance-free; optional electronic-hydraulic fork head with scissor fork, to meet the requirements of different clear channels in different roadways, and large safety distance.
- Unique sub mast lift options, optional 2000mm, 2160mm, 2500mm sub lift, to meet the same lift height, realize the lower closed height, to meet the use of the aisle of low door height limit height require-
- Semi-enclosed cab and open cab are available as options with no need of requiring customers to change operating habits.
- Optional left and right integrated armrest operation, from which you can choose different operating habits whether stand or seat. What's more, the height of armrest, foldable seat, armrest box and operating panel are all adjustable.
- The maximum lifting height can be as large as 16.5 meters, and the high load capacity is strong.
- For different markets, warehouses, working conditions and even different types of customers, we still reserve the possibility to design a customized solution for you.

## **Working efficiency**

- Synchronized 180 degree fork rotation with stop at 90 degrees function can meet the fork rotation + side shift work at the same time, forward and up, down synchronized operation, main and sub mast synchronized lifting and lowering, greatly improving work efficiency.
- Superior performance in side shift speed, rotation speed, and lifting speed of main and sub mast.
- The standard height pre-selection function allows you to set up racks level positioning at different heights, improving operator's convenience and work efficiency at the touch of only one button.
- Standard automatic pick-and-place function makes pickup and drop-off easily at the touch of one button.



Safety





The OPS pedal and left and right side armrests have an in-place sensing function. Armrests and pedals can both guard the operators' safty that the truck can only be operated when a person is in position.

End of Aisle automatic deceleration and end stop function to prevent safety hazards caused by operator misuse.

Programmable maximum and minimum speeds in and out of the aisle, giving the operator time to react to hazards.





Automatic height limit and speed limit function for special areas in the aisle to meet the requirements of different warehouses.

The optional laser obstacle avoidance function protects the operators from the risk of foreign objects blocking in the aisle.

In the event of a truck breakdown, a safety belt and manual pressure relief valve will secure the operator's safety to the ground.

Unique forks design ensures maximum safety distance between low and high level.

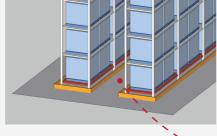




# 

#### Mechanical **Guide Rail Mode**

Install crossbeams at the botton of the shelves and guide rails on the ground inside the aisle. Vehicles can travel efficiently and afely along the track in the aisle

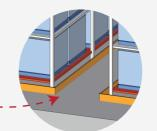


The height of the guide rail ranges from 40mm to 150mm, and the guide wheel bracket can be adjusted according to the height of the guide rail.



#### Wires Inductive mode (optional)

goods can be directly placed on the around without installing ground guide rails, which reduces (Adapt to different brands and frequencies of line drivers.)



### Magnetic strip navigation / wire navigation

